







Creating a Leading Edge by Unique Combination.



Transparency imes Heat Resistance imes Releasability

High Insulation Properties

Chemical / Steam Resistance

Transparency

Heat

Resistance

High Releasability (Surface Tension: 24mN/m)

Gas Permeability

Lower

Density



UNIQUE PROPERTIES OF TPX[™] combines its unique properties to realize various applications.

01

Heat Resistance

TPX[™] has a high melting point in the range from 220°C to 240°C and a high vicat softening temperature. Hence, it can be used for high temperature application. However, as heat distortion temperature of TPX[™] is almost the same as that of polypropylene, the application under high-stress environment needs to be carefully considered.


	Unit	TPX™ (RT18)			Homo-PP	PA6	
Melting Point *Amorphous polymer:tg	°C	232	132	150	168	225	
Vicat Softening Temperature	°C	167	128	154	157	195	
HDT (0.45MPa)	°C	86	75	142	100	182	

*All results were measured by ISO306.

02

Releasability and **Non-compatibility**

The surface tension of TPX[™] (24mN/m) is very low and this value is the second lowest as compared to fluorine polymers. Hereby, TPX[™] shows excellent releasability against various materials in hardening process of thermosetting resins (urethane, epoxy etc.) Furthermore, since TPX[™] shows incompatibility against thermoplastic resins (PET, PP etc.), it is used to create a porous structure in PET or membranes.

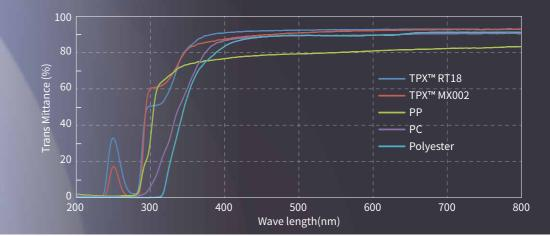


03

Transparency

Although TPX[™] is a crystalline polymer, it exhibits excellent transparency (Haze < 5%) and light transmittance. In particular TPX[™] is used for optical analysis cells because of the higher UV transmittance as compared to glass and other transparent polymers.

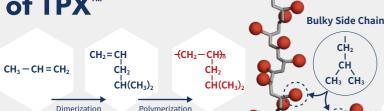
7²Helical



Crystal Structure of TPX[™]

4-Methylpentene-1

Propylene



TP

04 Chemical Resistance

Because of its stable C-C bonds, TPX[™] has better chemical resistance as compared to polycarbonate and acrylic polymer. TPX[™] basically shows excellent chemical resistance particularly against acids, alkalis and alcohol. For this reason, TPX™ is used in various applications which require chemical resistance. such as cosmetic container caps and tubes, experimental apparatus and analytical cells

05 Gas Permeability

TPX[™] has a characteristic of excellent gas permeability derived from its molecula structure. Hence, TPX[™] is widely used for gas permeative applications such as gas separation membranes.

06 Low Dielectric Property

07

Low Density

The density of TPX[™] is the

lowest (833 kg/m³) among

its specific volume is larger

transparent polymers. For

reduce the weight of

this reason, it is possible to

injection-molded articles by

using TPX[™] or also TPX[™]

than that of other

compounds

thermoplastic polymers, and

Since TPX™ has a non-polar structure; its dielectric property is almost the same as fluorine polymers. It should be noted that dielectric property of TPX™ is hardly affected by frequency and TPX[™] can be injection-molded unlike PTFF TPX[™] shows stable dielectric property in the wide range of frequency

08 Steam Resistance

TPX[™] shows a very low water absorbance and therefore the dimension of a TPX™ product is hardly affected by water absorbance. Furthermore, since TPX™ does not hydrolyze in boiling water, it can be used for experimental apparatus and animal cages which require the steam sterilization.

Transparent Polymer X



09 Food Sanitation

Hygienic approved TPX™ grades (JPN standards, FDA and EU regulations) are also available And with its excellent heat resistance property, TPX[™] is often used for food wraps and microwave oven table ware

10 Low Refractive Index

The refractive index of TPX[™] is 1.463n²⁰, lower than fluorine polymers.

Food Containers

Releasability

TPX[™] has good releasability following fluorine resin. It prevents the stains, colors and smells of food from remaining in a container. Further, it has excellent heat resistance and can withstand cooking oily food in a microwave oven.

[Recommended Grades: RT31/RT31XB/RT18/RT18XB]

Release Film for FPC

Heat Resistance Releasability Uneven Followabilit

02

While boasting high heat resistance, TPX[™] also features low heat distortion temperature, which enables it to follow minute protrusions and recesses of FPC substrate surface. This stops adhesive leaking to the circuit section during the pressing process. TPX[™] is also more releasable than other materials, simplifying releasing tasks.

ended Grades: RT18/MX002/MX004]

03 Mandrel / Sheath

TPX[™] features excellent heat resistance and enables high temperature vulcanization. TPX™ mandrels ensure high precision of the hose's inner diameter while TPX[™] sheaths enable mirror finishing of the hose's exterior. Both mandrels and sheaths can be used repeatedly, enabling manufacturing costs to be lowered. [Recommended Grades:

D845/MX002/MX004/DX560M]

04 **Release Paper for**

Synthetic Leather

Heat Resistance Releasability

Because of its high heat resistance and pattern transferability, TPX™ is used widely for release paper for synthetic leather. It can also be used more repeatedly than other materials, helping to reduce the process cost.

[Recommended Grades: DX231/310/MX002]



09 **LED Mold**

Heat Resistance Releasability

Harnessing its heat resistance and releasability, TPX[™] is used for the release molds of LED. Moreover, these molds can be used repeatedly, helping to reduce manufacturing cost. [Recommended Grades: RT18]

06 **Hollow Fiber**

Gas Permeability Steam Resistance

TPX[™] is characterized by its excellent gas permeability, which derives from its molecular structure. This gives TPX[™] broad gas permeative applications, such as hollow fiber for artificial lungs and gas separation membranes for sewage treatment facilities.

Resin Modification

Releasability Heat Resistance

07

As a resin modifier, TPX[™] is mainly used for the purpose of improving heat resistance. Further, we have some achievements even on the production of synthetic paper and etc., making use of its incompatibility.

08

Heat-Resistant Wraps

Heat Resistance

Wraps made by using TPX[™] remain unmelted at higher temperatures compared to conventional wraps (PVDC and PE wraps). Hence, they can be used safely for cooking or reheating food in a microwave oven



05 **Experimental** Apparatuses

Transparency Chemical Resistance

Because of its stable C-C bonds, TPX[™] has better chemical resistance compared with PC/ PMMA materials. TPX[™] basically shows excellent chemical resistance, particularly against acids, alkalis, and alcohol. For this reason, TPX™ is also used for experimental apparatuses.

[Recommended Grades: RT18/RT31/MX002O etc.]





Animal Cage

Transparency Steam Resistance Light Weight

Taking advantage of its heat resistance, transparency, and light weight, TPX[™] is also used for animal cages. TPX[™] has also found medical-related applications, signifying that the cages have a minimal impact on living things. [Recommended Grades: MX004/MX004XB]

TPX[™] PHYSICAL PROPERTIES

				Туре	pe High-Modulus					Mid-M	odulus	Low Modulus				Opaque			
	Physical Properties		Grade	RT18 RT31		DV045		DV221	MX004	DV004			142001	DY210	DV02014	DYFCOM		1107000(4)	
	List	Methodology	Messured Condition / Sample Condition	Unit	(RT18XB)	(RT31XB)	DX845	DX820	DX231	MX004	DX324	MX002	MX002O	MX001	DX310	DX820M	DX560M	MLL411	MBZ230(A)
	Density	MCI Method	Density Gradient Method / Pellets	kg/m³	833	833	833	832	832	833	833	834	834	834	834	840	856	834	1100
Basic	MFR	MCI Method	Applied Force= 5kgf, 260°C / Pellets	g/10 min	26	21	9	180	100	25	25	21	21	27	100	220	33	20	57
Properties	Melting Point	MCI Method	DSC Method / Pellets	°C	232	232	232	233	232	228	227	224	224	223	224	233	222	222	232
	Water Absorption	ISO 62	Test Piece (1mm thick)	%	≦0.01	≦0.01	≦0.01	≦0.01	0.01	≦0.01	0.01	≦0.01	≦0.01	0.01	0.01	≦0.01	0.04	≦0.01	0.05
Thermal Properties	Vicat Softening Temperature	ISO 306	Heat Speed: 50°C/hour Applied Load: 10N / Test Piece (4mm)	°C	167	167	167	171	179	161	162	151	149	147	144	140	87	141	169
	Heat Distortion Temperature	ISO 75	Heat Speed: 120°C/hour Applied Stress: 0.45MPa / Test Piece (4mm) Measured Range: :-50°C~150°C	°C	86	90	93	86	90	80	79	74	72	72	75	85	53	69	91
	Coefficient of Linear Expansion ISO 113	ISO 11359-1	Measured Range:50 C~150 C Heat Speed 5°C/min / Test Piece (4mm)	°C ⁻¹ (×10 ⁻⁴)	1.31		1.72	1.03		1.44	— (※1)	1.53	— (※1)	— (*1)		—(※1)		(※1)	— _(※1)
	Yield Stress	_	Cross Head Speed:5mm/min / Test Piece (4mm)	MPa	23	24	24	— _(※2)	26	18	19	14	14	14	15	(**2)	— _(*2)	9	22
			Cross Head Speed:50mm/min / Test Piece (4mm)	MPa	28	29	28	— _(**2)	— _(*2)	23	22	18	18	18	18		7	12	26
	Fractured Stress		Cross Head Speed:5mm/min / Test Piece (4mm)	MPa	15	17	16	25	26	12	13	12	11	12	11	23	8	11	— _(*2)
		ISO527	Cross Head Speed:50mm/min / Test Piece (4mm)	MPa		— (※2)	— (※2)	29	31		— (**2)	10	11	11	10	27	8	12	— _(※2)
			Cross Head Speed:5mm/min / Test Piece (4mm)	%	67	60	83	3	5	155	80	226	189	211	230	3	319	221	29
Mechanical	Fractured Strain		Cross Head Speed:50mm/min / Test Piece (4mm)	%	32	27	29	3	5	29	31	37	45	46	38	3	238	166	21
Properties	Tensile Modulus		Cross Head Speed:2mm/min / Test Piece (4mm)	MPa	1350	1350	1480	1630	1490	770	690	430	510	490	520	1390	170	250	1720
	Flexural Modulus	- ISO178	Cross Head Speed:1mm/min / Test Piece (4mm)	MPa	1530	1530	1520	1600	1550	810	750	530	540	530	550	1450	190	250	1910
	Flexural Strength	130110		MPa	37	40	40	43	41	26	24	18	19	19	20	38	6	10	41
		ISO180	Injection Molded Specimen (Machined Notch) / Test Piece (4mm)	kJ/m ²	2	2	3	2	1	1	1	2	3	2	1	1	NB	NB	9(**3)
		(Part MCI Method)	Injection Molded Specimen (w/o Notch) / Test Piece (4mm)	kJ/m ²	7	6	7	6	6	14	23 _(**4)	NB	NB	NB	24(**4)	7	NB	NB	30(**4)
	Rockwell Hardness	ISO2039	HRR Scale	_	80	78	78	94	90	59	55	29	38	37	45	84	— _(*2)	— _(*2)	73
	Haze	16014792	Light Source: D65 / Test Piece(2mm thick)	%	2.4	2.4	2.8	3.7	3.6	2.5	2.3	2.3	1.6	1.8	2.2	— _(*1)	— _(*1)	— _(※1)	— _(*1)
Optical Properties	Transmittance	- ISO14782		%	93.0	93.0	93.0	92.0	92.0	93.0	92.0	92.0	93.0	92.0	92.0	— _(*1)		— _(*1)	— _(*1)
·	Refractive Index	ISO489	Light Source: D Line/ Test Piece(2mm thick)	_	1.462	1.462	1.463	1.462	1.462	1.463	1.463	1.463	1.463	1.463	1.463		— _(※1)		
	Volume Resistivity	IEC60093	Injection Molded Specimen (2mm thick)	Ω•cm	>1016	>1016	>1016	>1016	>1016	>1016	>1016	>10 ¹⁶	>1016	>1016	>1016	>1016	>1016	>1016	>1016
Electrical Properties	Dielectric Breakdown Voltage	IEC60243-1		kV/mm	30	29	28	31	31	30	28	29	29	28	30	31	30	29	27
	Relative Dielectric Constant	IEC60250	1MHz / Injection Molded Specimen (2mm thick)	_	2.15	2.12	2.16	2.13	2.12	2.17	2.13	2.19	2.12	2.12	2.12	2.13	2.16	2.12	2.37
Moldability	Spiral Flow	MCI Method	310°C~320°C, Mold Temperature73°C	cm	51	51	50	— _(*1)	— _(*1)	53	— _(*1)	56	56	— _(*1)	— _(*1)		— _(*1)	— _(*1)	48
	Mold Shrinkage	MCI Method	Injection Molded Specimen (2mm thick) MD	%	1.6	1.6	1.5	— _(*1)		1.7	(*1)	1.6	1.6	— (*1)	— _(*1)		(*1)	— _(*1)	1.5
			Injection Molded Specimen (2mm thick) TD	%	1.3	1.3	1.4	— _(*1)		1.4	(*1)	1.3	1.3						1.1
Processing Method	Injection Molding	1			0	0	0	0	0	0		0	0	0			0		0
	Extrusion-Coating		1					0	0			0			0	0			
	Extrusion-T-Die Cast	ing	©:Recommended		0	0	0			0		0	0	0			0		
	Extrusion-Profile Ty	pe, Mandrel, Pipe	_ O:Applicable		0	0	0			0	0	0	0				0	0	
	Extrusion-Fiber Spinning		1		0	0	0	0	0	0		0	0						
	Direct Blow Molding		-				0			0		0	0				0		
			not specified values Note2: ~XB Types are Blue T				Ŭ												 cifized hamme

• Note1 : Figures shown here are representative values but not specified values. • Note2: ~XB Types are Blue Tint Grade



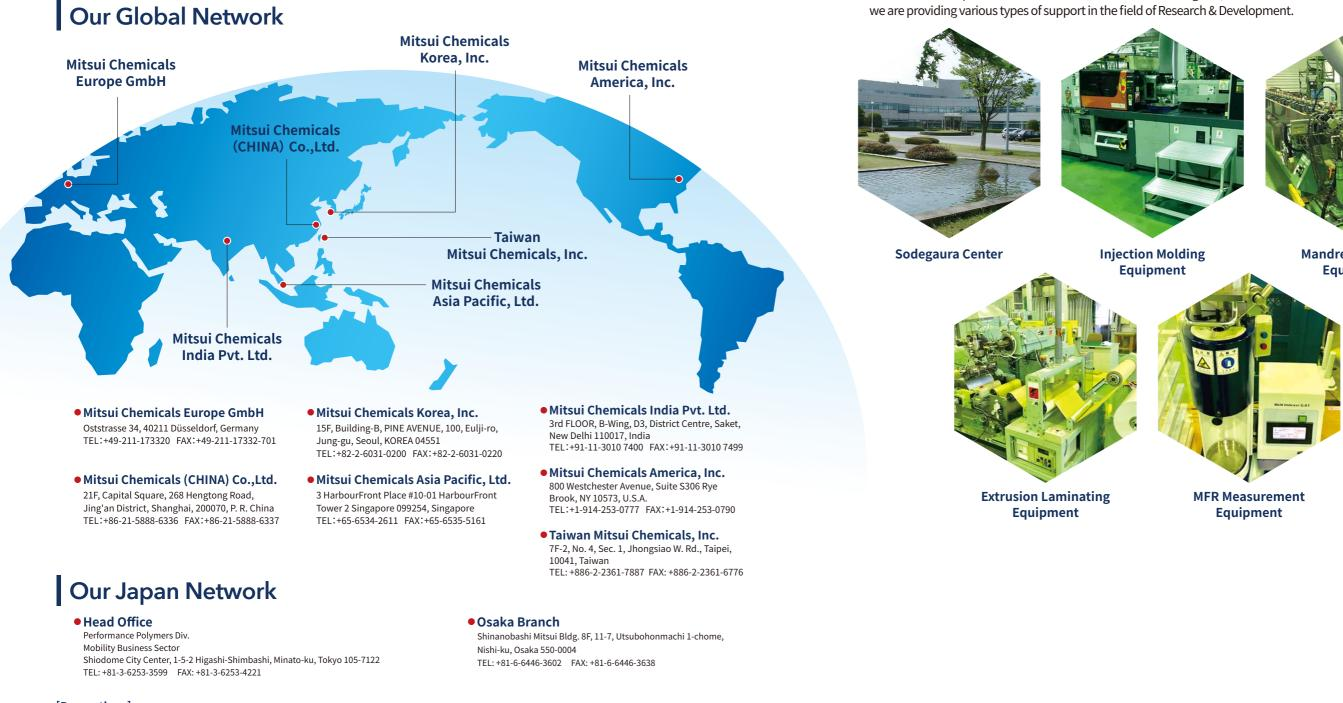
*1 Not Measured *2 Not Detective *3 Partially Break *4 Representative Values due to not specifized hammer

GLOBAL SUPPORT SYSTEM

That's right! Let's ask Mitsui Chemicals!

Examples of Molding and Measuring Equipment

To realize and shape the ideas of our customers into something real, we are providing various types of support in the field of Research & Development.



[Precautions]

1. General Precautions

The data indicated in this brochure are representative values which were obtained by our own testing methods. Furthermore, the written contents in this brochure are based on the current available information and data etc. Please be mentioned that we do not provide any warranty about the accuracy or suitability thereof for any particular applications.

- The detailed technical information will be given to you when you contact us. ● For the detailed safety information, please refer to Materials Safety Data Sheet of TPX™.
- Please pay attention to industrial property rights about applications listed in this brochure. Before using TPX^{IN}, please evaluate the practical applicability of TPX^{IM} and make sure whether any problems will not be caused.
- Please avoid fire, direct sunshine, water wetting and any abrupt temperature change at the storage place of TPX™.
- Please avoid the outdoor usage of TPX™ for a long period of time as it may cause the color change or the quality deterioration.
- These precautions are given on the assumption that TPX™ would be used in a normal way. If TPX™ is used in any special way, please take additional safety measures.


2. Use of TPX[™] for Medical-related applications and Food contact applications

● Please contact us when you intend to use TPX[™] in such application





Mandrel Extrusion Equipment



DSC Measurement Equipment